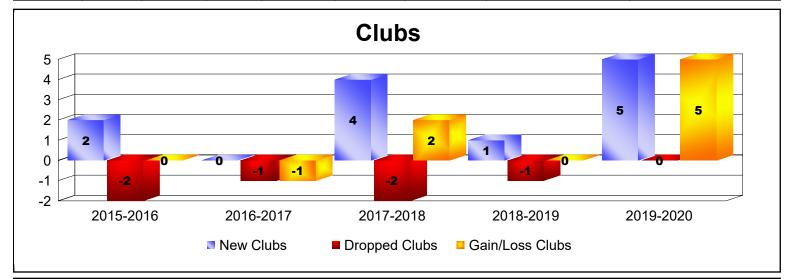
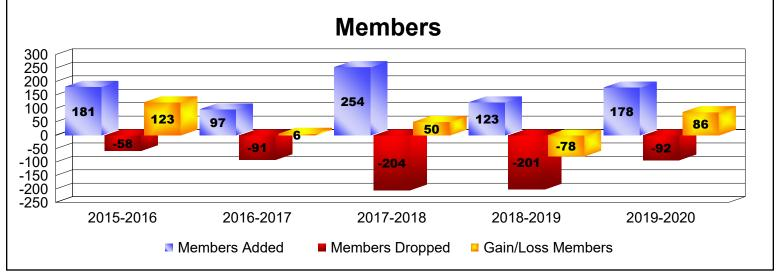
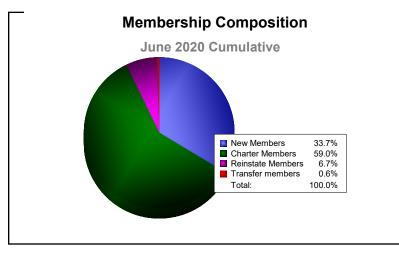
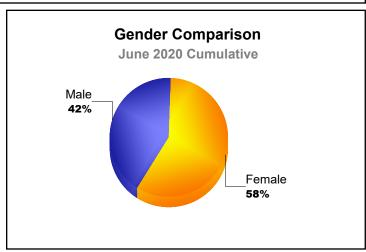
Year	New Clubs	Dropped Clubs	Gain/ Loss Clubs	New Members	Charter Members	Reinstate Members	Transfer Members	Total Member Added	Total Members Dropped	Gain/ Loss Members
2015-2016	2	-2	0	121	58	2	0	181	-58	123
2016-2017	0	-1	-1	97	0	0	0	97	-91	6
2017-2018	4	-2	2	126	120	7	1	254	-204	50
2018-2019	1	-1	0	75	28	15	5	123	-201	-78
2019-2020	5	0	5	60	105	12	1	178	-92	86
Average	2	-1	1	96	62	7	1	167	-129	37





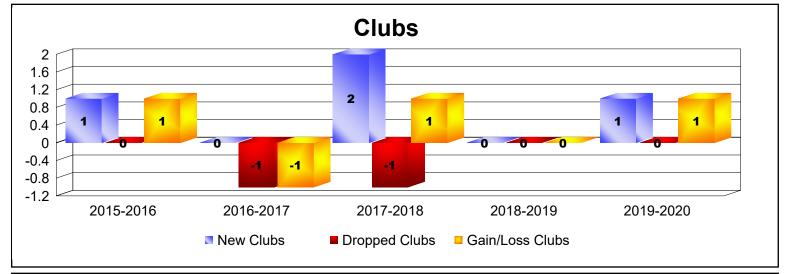


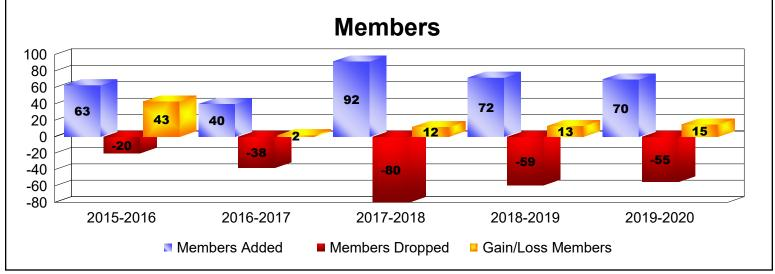


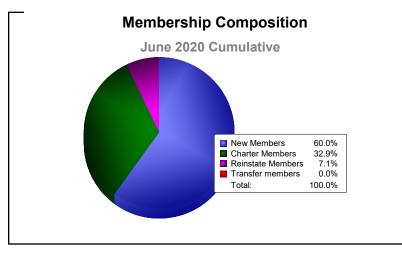
MBR0065 Page 1 of 3 7/7/2020 3:45:22AM

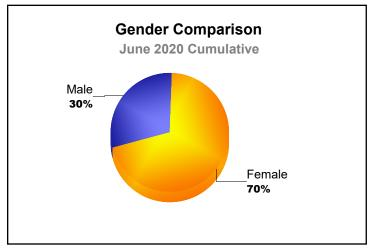
District 204 CNMI As of June 2020 Cumulative

Year	New Clubs	Dropped Clubs	Gain/ Loss Clubs	New Members	Charter Members	Reinstate Members	Transfer Members	Total Member Added	Total Members Dropped	Gain/ Loss Members
2015-2016	1	0	1	30	31	2	0	63	-20	43
2016-2017	0	-1	-1	38	0	2	0	40	-38	2
2017-2018	2	-1	1	48	43	1	0	92	-80	12
2018-2019	0	0	0	29	42	1	0	72	-59	13
2019-2020	1	0	1	42	23	5	0	70	-55	15
Average	1	0	0	37	28	2	0	67	-50	17



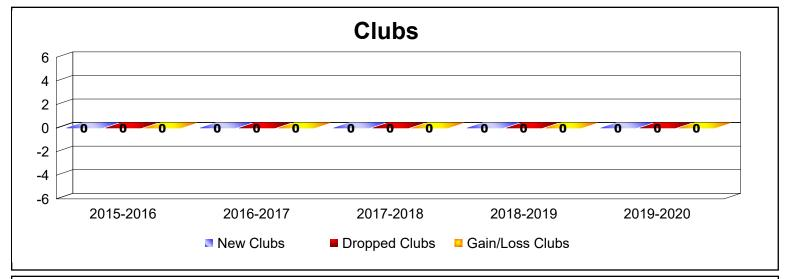


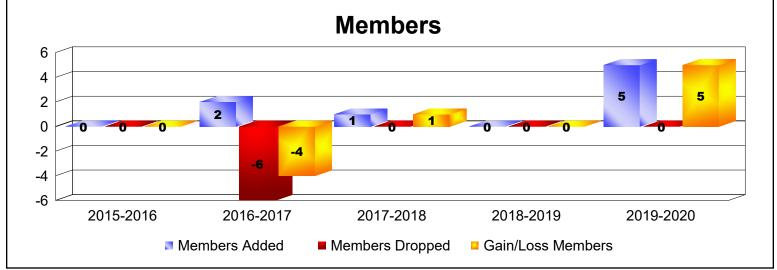


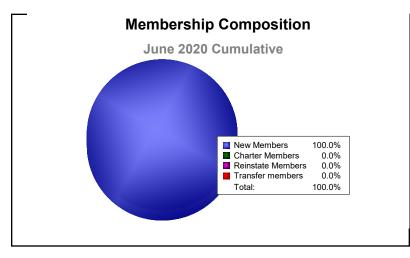


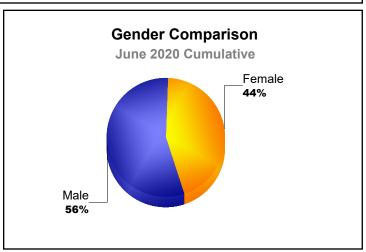
MBR0065 Page 2 of 3 7/7/2020 3:45:22AM

Year	New Clubs	Dropped Clubs	Gain/ Loss Clubs	New Members	Charter Members	Reinstate Members	Transfer Members	Total Member Added	Total Members Dropped	Gain/ Loss Members
2015-2016	0	0	0	0	0	0	0	0	0	0
2016-2017	0	0	0	2	0	0	0	2	-6	-4
2017-2018	0	0	0	1	0	0	0	1	0	1
2018-2019	0	0	0	0	0	0	0	0	0	0
2019-2020	0	0	0	5	0	0	0	5	0	5
Average	0	0	0	2	0	0	0	2	-1	0









MBR0065 Page 3 of 3 7/7/2020 3:45:22AM